

### English Ready

22636VIC Course in Initial EAL VU23492 Participate in extremely familiar spoken exchanges

# Speaking



Name		
Class		
T l		
Teacher _		
Nata		
Date		

#### This workbook is designed to be used with the support of a teacher.

Design team: Vicki Hambling, Sue Paull, Frida Dean, Glenise Kleehammer and Mary Wallace

Illustrations: Madelena Scott

**Acknowledgements:** The design team would like to thank the AMEP service providers and practitioners who participated in the trial and gave valuable feedback. The team would also like to acknowledge the use of the EAL Framework which underpins the design of this book.

Copyright of the EAL Framework is reserved to the Crown in the right of the State of Victoria. © State of Victoria (Department of Education and Training) 2023.

This English Ready Resource is licensed under a Creative Commons Attribution-NoDerivs 3.0 Australia licence (More information is available <a href="here">here</a>). You are free to use, copy and distribute to anyone in its original form as long as you attribute Department of Home Affairs as the author and you license any derivative work you make available under the same licence.

© Commonwealth of Australia 2023



With the exception of the Commonwealth Coat of Arms, the department's logo, any material protected by a trade mark and where otherwise noted all material presented in this document is provided under a Creative Commons Attribution 4.0 International (https://creativecommons.org/licenses/by/4.0/) licence.

The details of the relevant licence conditions are available on the Creative Commons website (accessible using the links provided) as is the full legal code for the CC BY 4.0 licence. (https://creativecommons.org/licenses/by/4.0/legalcode).

Use of all or part of this document must include the following attribution: © Commonwealth of Australia 2023

As far as practicable, material for which the copyright is owned by a third party will be clearly labelled. The department has made all reasonable efforts to ensure that this material has been reproduced in this document with the full consent of the copyright owners.

Copyright requests and enquiries concerning usage not addressed by the CC BY 4.0 licence should be addressed to: <a href="mailto:comms@homeaffairs.gov.au">comms@homeaffairs.gov.au</a> at the Department of Home Affairs.

The terms of use for the Commonwealth Coat of Arms are available from the <u>It's an Honour</u> website.

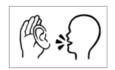
Where a copyright owner, other than the Commonwealth, is identified with respect to this material, please contact that third party copyright owner directly to seek permission.



### Table of contents

1	Instructions	1
2	Meet the people	2
3	Do you understand?	4
4	Name and address	5
5	English class	9
6	The classroom	14
7	Family	19
8	Neighbours	24
9	I like cooking	29
10	Tea or coffee?	35

#### 1 Instructions





1.



listen

2.



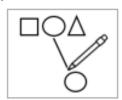
say

3.



copy

4.



match

5.



colour

6.



circle

7.



trace

8.



tick

9.



point

10.





clap


### 2 Meet the people.



















### 3 Do you understand?


1.





Do you understand?





2.

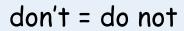


Do you understand?

Yes. I understand.





No. I don't understand.



### 4 Name and address

1.







1. What's your first name?



Zarni.



2. What's your family name?



Tun.



3. Can you spell that please?



Tun T - u - n.







#### What's your address Zarni?

Unit 4, 50 Baker Road Kellivale.

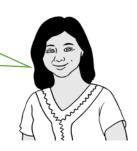


2.

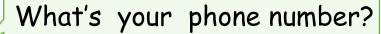


50 Baker Road?

Yes. **50** Baker Road.



3.





0407 326 518



Thank you Zarni.
Please sit down.







What's your name?

What's your name?

What's your name, name, name?



What's your first name?

What's your first name?

What's your first, first name?



What's your family name?

What's your family name?


What's your family, family name?



### 5 English class


1.





2.









1. Sit down. 2. Stand up. 3. Open your book. 4. Close your book. 5. Listen. 6. Look at the board.







1. listen





2. **Say** 





3. listen and repeat





4. point





5. clap





6. **copy** 







Time to go.



Goodbye everyone.

Goodbye Rosie.



2.



See you later Jamila.

Bye Zarni.



3.





Bye.



Goodbye.





See you later.









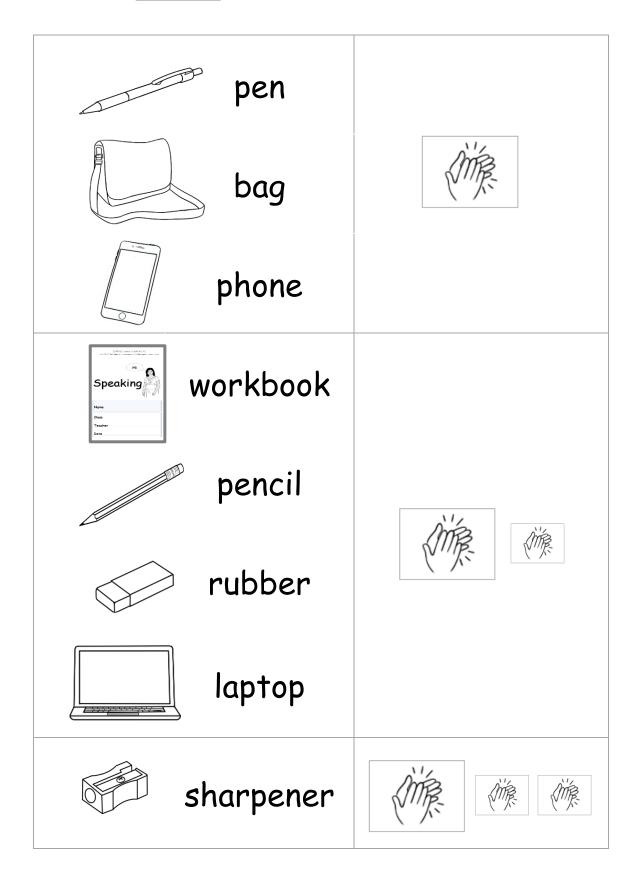
### 6 The classroom



		ו ר
pen		1.
pencil		2.
rubber		3.
workbook	Speaking  Name Ones  Teacher Dark	4.
sharpener		5.
bag		6.
phone		7.
laptop		8.





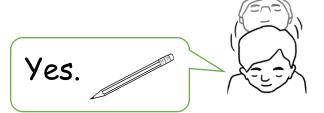




### Do you have a pencil?







2.

### Do you have a bag?









3.

### Do you have a rubber?













### Do you have a pen?



			<b>✓</b>
1.		pen	
2.		pencil	
3.	Speaking	workbook	
4.		bag	





I have a













## Do you have a rubber?



			<b>✓</b>
1.		rubber	
2.		sharpener	
3.	2 1002	phone	
4.		laptop	

5.





I have a

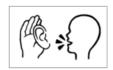









### 7 Family



### My name is Sahra.





This is my husband.



This is my daughter.



This is my brother.

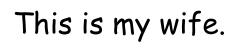




### My name is Tahiil.









This is my daughter.



This is my brother-in-law.





### My name is Abdi.



This is my sister.




This is my niece.



This is my brother-in-law.







### My name is San.



This is my mother.



This is my son.



2.



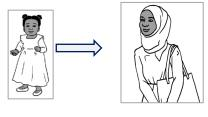


son	SIMP.
mother	
father	N.
daughter	
sister	
brother	









mother

2.





father

3.



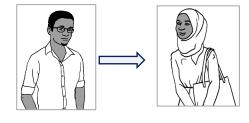
daughter

4.



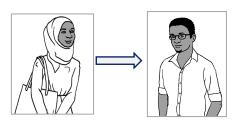
SON

5.



wife

6.

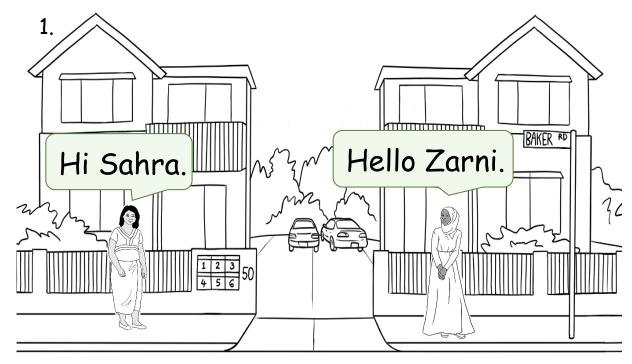


husband

### 8 Neighbours



### Thursday



How are you?

Good. And you?





### Friday



This is my daughter San.

2.



Hello San.



3.



Hello Sahra.

Nice to meet you.



4.



See you later.





### Saturday



2.

This is my husband Tahiil and my daughter Hani.




Hello. Nice to meet you.





### Sunday



2.





We live in unit 4.



3.

This is my mother Zarni and my baby son.




Nice to meet you. See you later.

Bye.







2.





Hello Anika.



3.



Hello Zarni.

Nice to meet you.




### 9 I like cooking.



1. cooking




2. fishing




3. gardening



4. playing soccer



5. watching TV

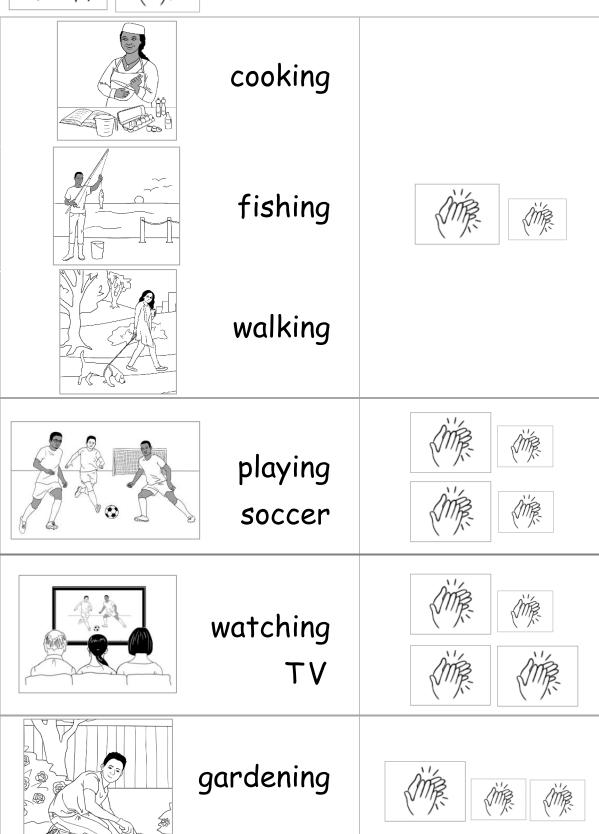


6. walking























1. Do you like cooking?



2. Do you like fishing?



3. Do you like gardening?



4.





I like
























1. Do you like playing soccer?



2. Do you like watching TV?



3. Do you like walking?



4





I like













### 10 Tea or coffee?

1.



Do you like tea or coffee?








2.













Tea please.








Yes please.



No thanks.



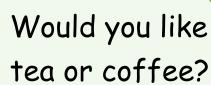
3.



Yes please.











Coffee please.







No thanks.



Sugar?

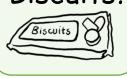
Yes please.



2.



Biscuits?



No thanks.








1. Would you like tea?



2. Would you like coffee?



3. Would you like milk?



4. Would you like sugar?



5. Would you like biscuits?





### Would you like tea?



Tea?



Yes, tea.

No thanks.





- 1. Would you like coffee?
- 2. Coffee?

3. Yes, coffee.

4. Yes please.



- 1. Would you like milk?
- 2. Milk?

3. Yes, milk.

4. No thanks



- 1. Would you like sugar?
- 2. Sugar?

3. Yes, sugar.

4. Yes please.



Time to go.

Bye

See you soon.

Bye

See you later.

Bye

See you tomorrow.

Bye

See you Monday.

