

English Ready

22637VIC Course in EAL VU23495 Begin language learning with support

Learn English



Student			
Teacher			
Class			
Date			

This workbook is designed to be used with the support of a teacher.

Design team: Vicki Hambling, Sue Paull, Frida Dean, Janice Langley, Glenise Kleehammer and Mary

Wallace

Illustrations: Madelena Scott

Image acknowledgements:

Police logo - Standards Australia, CC BY 3.0 AU

https://creativecommons.org/licenses/by/3.0/au/deed.en, via Wikimedia Commons Toilet sign - This Photo by Unknown Author is licensed under CC BY

Acknowledgements: The design team would like to thank the AMEP service providers and practitioners who participated in the trial and gave valuable feedback. The team would also like to acknowledge the use of the EAL Framework which underpins the design of this book.

Copyright of the EAL Framework is reserved to the Crown in the right of the State of Victoria. © State of Victoria (Department of Education and Training) 2023.

This English Ready Resource is licensed under a Creative Commons Attribution-NoDerivs 3.0 Australia licence (More information is available here). You are free to use, copy and distribute to anyone in its original form as long as you attribute Department of Home Affairs as the author and you license any derivative work you make available under the same licence.

© Commonwealth of Australia 2023



With the exception of the Commonwealth Coat of Arms, the department's logo, any material protected by a trade mark and where otherwise noted all material presented in this document is provided under a Creative Commons Attribution 4.0 International

(https://creativecommons.org/licenses/by/4.0/) licence.

The details of the relevant licence conditions are available on the Creative Commons website (accessible using the links provided) as is the full legal code for the CC BY 4.0 licence (https://creativecommons.org/licenses/by/4.0/legalcode).

Use of all or part of this document must include the following attribution:

© Commonwealth of Australia 2023

As far as practicable, material for which the copyright is owned by a third party will be clearly labelled. The department has made all reasonable efforts to ensure that this material has been reproduced in this document with the full consent of the copyright owners.

Copyright requests and enquiries concerning usage not addressed by the CC BY 4.0 licence should be addressed to:

comms@homeaffairs.gov.au at the Department of Home Affairs.

The terms of use for the Commonwealth Coat of Arms are available from the <u>It's an Honour</u> website.

Where a copyright owner, other than the Commonwealth, is identified with respect to this material, please contact that third party copyright owner directly to seek permission.



Table of Contents

1.	Instructions	1
2.	Meet the people	2
3.	The alphabet	5
4.	The sounds of the alphabet	11
5.	Important words	15
6.	Learning in Australia	18
7.	My word list	21

Learn English Student Workbook

1. Instructions



1. 3.

listen

2.

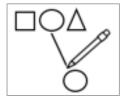


say



copy

4.



match

5.



read

6.



circle

7.



ask

8.



tick

9.



spell

10.



record

11.



work with a partner

12.




write


2. Meet the people.



Ming's family comes from China.



Sahra's family comes from Somalia.



Nisha's family comes from India.

Anika comes from Ethiopia.









This is **Nisha**.

This is **Pari**.


This is **Dev**.

This is **Anika**.

Carim's family comes from Syria.







This is **Fatima**.

Jenny is a teacher. She is from Australia.



This is **Jenny**.

Learn English Student Workbook






In the classroom









Stand up.




Sit down.

3



Open your workbook.



Close your workbook.

5

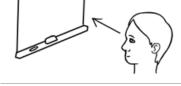
Look at the board.



8

Listen.

Listen to the teacher.



7



Stand in a line.



Stand in a circle.

3. The alphabet



Capital letters

A B C D E F G H I J K L M

N O P Q R S T U V W X Y Z



C G M A В D E F Н J K L E G K В D Н J M A 1 C F Ι A L 2 3

	N	0	P	Q	R	S	T	U	V	W	X	Y	Z
4	N		Р	Q	R		Т	U		W		У	Z
5		0				5			V		X		
6													









Small letters —

а	b	С	d	е	f	g	h	i	j	k	1	m
n	o	р	q	r	S	t	U	٧	W	X	У	Z



	а	b	С	d	е	f	g	h	i	j	k	I	m
1	a	Ь		d	e		g	h		j	k		m
2			С			f			i			ı	
3													

	n	0	р	q	r	S	t	U	V	W	X	У	Z
4	n		р	q	r		†	u		W		У	Z
5		0				S			V		×		
6													





Capital and small letters ———

Aa	ВЬ	Сс	Dd	Еe	Ff	Gg
Ηh	Ιi	Jј	Κk	LI	Mm	Νn
0 0	Рр	Qq	Rr	Ss	T †	Uυ
Vv	Ww	Хх	Υy	Ζz		



A	b
В	d
С	а
D	С
Е	9
F	е
G	f
Н	k
I	m
J	1
K	h
L	i
М	j

N	р
0	n
Р	t
Q	0
R	S
S	q
Т	W
U	r
V	X
W	U
X	Z
Y	V
Z	У



Aa	В	С	D	Е	F	G	
Н	1	J	K	L	Μ	Ν	
0	Р	Q	R	S	T	U	
V	W	Χ	Υ	Z			

		→

аА	b	С	d	е	f	g	
h	i	j	k	I	m	n	
0	р	q	r	S	t	U	
V	W	X	У	Z			



b	d	b	р	q
f	h	k	f	I
m	n	W	m	U
У	U	٧	W	У
Х	S	С	X	Z
р	t	b	р	r
k	С	٧	k	†
а	0	U	٧	а
g	У	g	j	q



The computer keyboard













1.	2.	3.	4.	5.	6.

7.	8.	9.	10.	11.	12.

а	b	С	d	е	f	g	h	i	j	k	I	m
n	0	р	q	r	S	t	U	٧	W	X	У	Z



1.	2.	3.	4.	5.	6.

7.	8.	9.	10.	11.	12.

4. The sounds of the alphabet





apple



B b

backpack



Сc

computer



D d

door



Еe

eggs



F f

five

Ιi



G g



H h

highlighter





Jј

jacket



K k

key

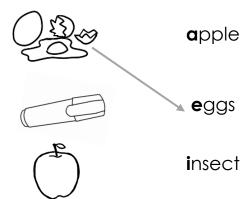


LI

lamp

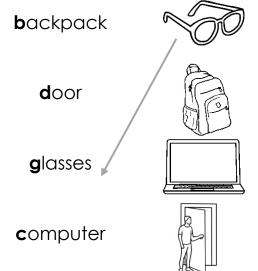







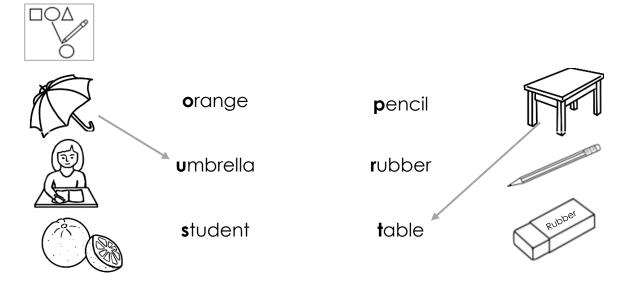


highlighter

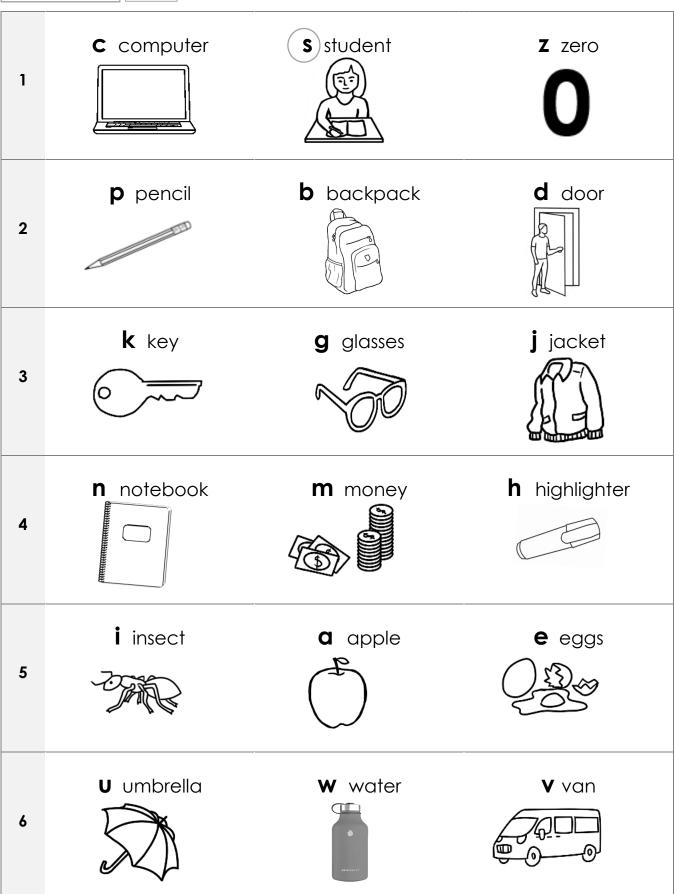




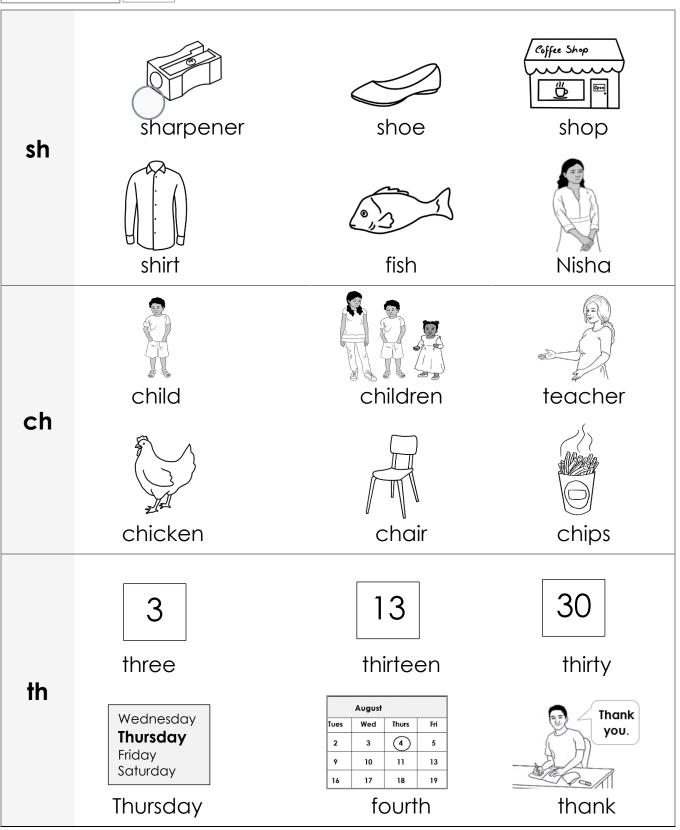












5. Important words







Carim's important words

First name	Carim
Family name	Hamed
Street	North Street
Town / Suburb	Kellivale



First name	
Family name	
Street	
Town / Suburb	



Can you check my spelling please?

Can you say the name of my street and suburb please?







Can you spell your name please Carim?

Carim C-a-r-i-m



Learn your important words.

\\\\\\\\\\\\\\\\\\\\\\\\\\\\\\\\\\\\\\	}*





First Name	Family Name	

Street	Town / suburb























Ff li Jj Kk LI Mm Cc Dd Ee Gg Hh Aa Bb Qq T† Nn Oo Pp Ss Rr Uu Vv Ww XxZz Yy



TOILETS toilets

RECEPTION

FIRE EXIT

DANGER

STOP

HOSPITAL

6. Learning in Australia





Is learning in Australia the same as learning in your country?



Learning in Australia	In your country
	Yes No
Students come to class on time.	
Teachers and students use their first names. Good morning Jenny. Good morning Jenny. Good morning Jenny. How Alina.	9
Do you understand? Do you understand?	
Students say, Sorry. Sorry. I don't understand.	

Learning in Australia		In your country	
		Yes	No
Can you help me please? Thank you. Thank you. Thank you. Say please and thank you.			
Students ask questions. Excuse no word?	his		
Students work with a partner.			
Men and women work together.			

Learning in Australia		In your country	
		Yes	No
9. Students work in groups.			
10.	Students and teachers work together.		
Students go on excursions.			
	Students study at home.		

7		Mv	word	list
•	•	,		

	I.